1.1.2.10 Accessories for High Power Water Cooled Sensors 1.1.2.10.1 Fiber Adapter for Ophir High Power Sensors

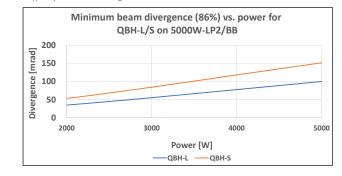
Adapters for high power fiber connectors are available for Ophir sensors L1500W and 5000W for use in industrial environments. The fiber adapters allow mounting of QBH fiber terminators to Ophir sensors. When using an adapter, the fiber output is centered on the sensor surface and is isolated from surrounding dust and contaminants. Choice of the correct adapter model depends on the power and divergence angle of the laser being measured, see specs below.



Description	QBH fiber adapter for high power sensors models		
Use	Adapter for direct measurement of QBH fiber output		
Sensors Supported	L1500W-LP2-50, L1500W-BB-50, 5000W-LP2-50 and \$	5000W-BB-50 ^(a)	
Added Error	1% for BB type coatings		
Housing Temperature at Max Power	55°C (b)		
Cooling	Water, maximum temperature 30°C		
Fiber Adapter Water Flow Requirements	2 liter/min, minimum ^(c)		
Water Connectors	(2x) Quick Connect Fitting For Ø3/8 Plastic Hose (d)		
Model	QBH-L-Fiber Adapter	QBH-S-Fiber Adapter	
Maximum Beam Divergence Half Angle (e)	120 mrad (180 mrad)	180 mrad (270 mrad)	
Minimum Beam Divergence Half Angle	See note (†)	See note (f)	
Dimensions	See drawing below	See drawing below	
Part number	7Z08348	7Z08349	
Note: (a) Please note that older versions of the above sensors do not have the requisite 4 threads on Ø70mm circle on their front flange and cannot be used with the QBH adapter.			

Note: (c) The water flow requirements of the fiber adapter are much lower than that of the water-cooled sensor (see the sensor data sheet for details). Therefore, the fiber adapter can be connected in series with the sensor water supply but then the water flow rate of both will have to meet the sensor minimum water flow rates.

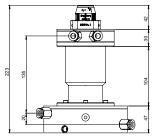
Note: (e) Divergence angle given defines radius of beam containing 86% of power, the divergence of 98% of the power is given in brackets. Note: (f) Graphs of beam divergence:

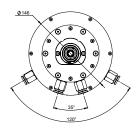


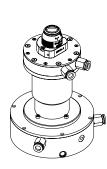
	Mimin			:e (86%) vs. p OW-LP2/BB	oower for	
70 60 50 40						
a 40 30 20 20 10						
□ 0 50	0	700	900 Bowe	1100	1300	1500
			—QBH-L	er [W] — QBH-S		

High Power QBH-Fiber Adapter Mounted on a 5000W-LP2-50 Sensor

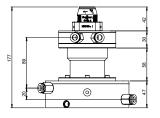
QBH-L-Fiber Adapter

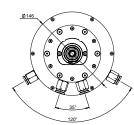


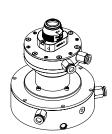




QBH-S-Fiber Adapter







1.1.2.10 Accessories for High Power Water Cooled Sensors 1.1.2.10.2 Protective Housing for 5000W, 10K-W and 15K-W Series Sensors

For use with 5000W, 10K-W and 15K-W sensors in industrial environments where sensors may be contaminated by debris from material working process.

The protective housing and shutter prevent contamination of the sensor, particularly the absorbing surface,

by this debris. The housing has a solenoid actuated shutter that can be opened when needed for measuring and be closed otherwise. The protective housing is fastened to the front flange of the sensor ^(a). Protective Housing for 5000W / 10K-W / 15K-W Mounted on Sensor (shutter open) Rear view (cables and water connector)

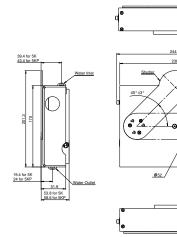


Model	5000W / 10K-W / 15K-W Protective Housing		
Use	Protection from debris of material working process		
Sensors Supported	For 5000W, 10K-W and 15K-W. Needs threaded front flange (a)		
Aperture	Exposes full aperture of sensors		
Solenoid Actuating Power	24VDC 1A, Shutter is normally Closed		
Electrical Connection	Lumberg SV30 male connector with 2m cable (P/N 7Z10377) as supplied. Black wire (pin3) is ground, Red wire (pin1) is +24VDC, no wire connected (pin 2)		
Interlock	Interlock switch is open if shutter is closed. This can be used to protect the shutter	r from accidental exposure to the laser	
Electrical Connection for Interlock	M8-3 Pin male connector (pin 1,4 connected to switch contacts). 1.5m cable (P/N 7E01513A) included, brown and black wires are the switch contacts. Pin 3 - no wire connected	Cable Plug (Female) Not connected	
Dimensions	See drawing below		
Housing Material	Sheet aluminum		
Version	V1		
Part number	7Z08344		

Note: (a) When fitting the housing to previous versions of the above sensors not having the requisite threads on their front flange, it will be necessary to exchange the front flange of the sensor with a new one having the requisite mounting threads. For details, consult Ophir representative.

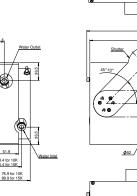
Protective Housing for 5000W, 10K-W and 15K-W

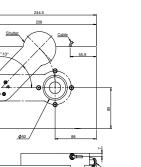
As mounted on 5000W

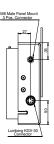




As mounted on 10K-W / 15K-W







1.1.2.10 Accessories for High Power Water Cooled Sensors 1.1.2.10.3 Scatter Shield

Scatter Shield for mounting on front flange of 10K-W / 15K-W. 20K-W and 30K-W to reduce backscattered power.

3 to 4% of the light impinging on the 10K-W, 15K-W, 20K-W and 30K-W is backscattered in a diffuse manner. This can cause heating of surrounding surfaces. Scatter Shields are available to greatly reduce this affect. When installed on the front flange of the sensors, they will reduce the backscatter by about 70%. The shield works in two ways:

1. By absorbing much of the backscattered light.

2. By reflecting some of it back into the sensor where that light is reabsorbed.

Since some of the light is reabsorbed, the power reading is 1-1.5% higher than without the shield, so an additional laser setting is given for use when the shield is mounted to adjust for this difference.

The scatter shield comes with a protective cover with target pattern for alignment that also can be purchased separately, (see page 100).

Scatter Shield Scatter Shield with protective cover

without protective cover

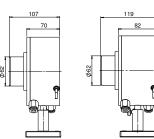


10K-W with

Scatter Shield

15K-W with Scatter Shield 20K-W with Scatter Shield

30K-W with Scatter Shield

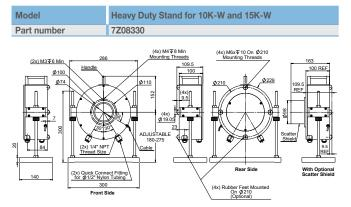


100

Model	10K-W / 15K-W Scatter Shield	20K-W Scatter Shield	30K-W Scatter Shield
Wavelength range of use	0.8 – 2µm	0.8 – 2µm	0.8 – 2µm
Laser setting with and without shield	with NIRS, without NIR	with NIRS, without NIR	with 107S, without 107
Backscatter with and without shield	with 1%, without 3.5%	with 1%, without 3.2%	with 1.4%, without 4.3%
Part number	7Z08295	7Z08355 ^(a)	7Z08293
Note: (a) The scatter shield is compatible also with the 16K-W-BB-55 sensor P/N 7Z07131			

1.1.2.10.4 Heavy Duty Stand for 10K-W and 15K-W

For sustained use in an upright position, it may be advisable to purchase the heavy duty stand for the 10K-W and 15K-W due to their large size and weight. The heavy duty stand bolts onto existing threads on the rear of the 10K-W and 15K-W.



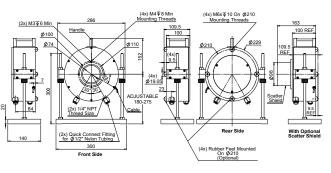
1.1.2.10.5 30K-W Rubber Feet Assembly

The rubber feet make it possible to lean the sensor on its rear side for better stability when used with a vertical beam. The kit has 4 feet which can be screwed into the existing threads.

Model	30K-W Rubber Feet Assembly
Part number	7Z08217

Heavy Duty Stand for 10K-W and 15K-W (Shown with a 15K-W sensor)





1.1.2.10 Accessories for High Power Water Cooled Sensors 1.1.2.10.6 Metric Water Connectors for Water Cooled Sensors

The standard water connection supplied with Ophir water cooled sensors are quick connect fittings for 3/8" and 1/2" plastic tubing. Metric water connectors are available as follows:

Connector (set of 2 ea.)	For use with	Part Number	
1/4" NPT to 12mm O.D. tubing	20K-W & 30K-W	7Z08352 ^(a)	
1/8" NPT to 10mm O.D. tubing	All other water cooled sensors & QBH Adapters	7Z08353	
Note: (a) The water connector is compatible also with the 16K-W-BB-55 sensor P/N 7Z07131			



1.1.2.10.7 Protective Covers with Target Pattern for High Power Sensors and for Scatter Shields

All the protective covers are made of black anodized aluminum, and have a cross pattern for alignment. Sensors: The 5000W, 10K-W, 15K-W sensors are supplied with the 10K-W Protective Cover. This protective cover also fits the 1000W and L1500W sensors, but is not supplied with these sensors. The protective cover can be ordered separately for these sensors. The 20K-W sensor is supplied with the 20K-W Protective Cover. The 30K-W sensor is supplied with the 30K-W Protective Cover.

Scatter Shields: 10K-W / 15K-W Scatter Shield (P/N 7Z08295), 20K-W scatter shield (P/N 7Z08355) and 30K-W Scatter Shield (P/N 7Z08293) are supplied with their respective protective covers (P/N 7Z08345 for 10K-W / 15K-W and P/N 7Z08346 for 30K-W). For more information on scatter shields see page 99.

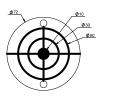
For more information on scatter sillerus see page 33.

All protective covers can also be ordered separately (see table below).



Protective Cover	For use with	Part Number
10K-W Protective Cover	15K-W, 10K-W, 5000W, L1500W, 1000W without scatter shield	1G01332
10K-W / 15K-W Scatter Shield Cover	10K-W and 15K-W with Scatter Shield	7Z08345
20K-W Protective Cover	20K-W without Scatter Shield	1G02813 ^(b)
30K-W Protective Cover	30K-W without Scatter Shield	1G02406
30K-W Scatter Shield Cover	30K-W with Scatter Shield	7Z08346
Note: (b) The protective cover is compatible also with the	ne 16K-W-BB-55 sensor P/N 7Z07131	

10K-W Protective Cover 20K-W Protective Cover

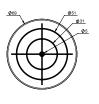




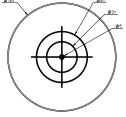
30K-W

Protective Cover

10K-W / 15K-W Scatter Shield Cover 30K-W Scatter Shield Cover



Shield Cover





For latest updates, please visit our website: www.ophiropt.com