## 2.2.3 Juno+ USB Interface

#### Convert your laptop or desktop PC into an Ophir sensor power/energy meter

- From sensor to interface to PC powered from USB
- Autonomous mode: Outputs voltage relative to measurement while connected via USB to a standalone power supply and not a PC
- Plug and play with all standard Ophir smart sensors
- Position & size measurement with BeamTrack sensors
- Record every energy pulse at up to 10kHz
- Analog output
- Log power and energy, average, statistics, histograms and more with included StarLab application
- Pulsed Power measurements with Thermopile detectors
- Low Frequency Power power measurement from pulse cycle energy (for VCSEL)
- LabVIEW VIs and COM Object interface



#### **Smart Sensor to Juno+ to PC**

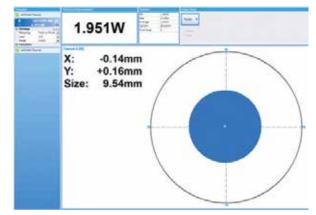
Ophir's basic smart compact Juno+ module turns your PC or laptop into a full-fledged Ophir laser power/energy meter. Just install the software, plug the sensor into the Juno+

> LabVIEW Demo for Ophir Optronics COM Devices 19km 28an rede 760 No. Park I the I mv. the I TH. 1 Tree Treat Trian |

LabVIEW

module and connect the Juno+ with a standard USB cable to the PC USB port.

You can connect several Juno+ modules to the PC.



Juno+ with BeamTrack sensor and StarLab showing beam power, position and size

#### **Specifications**

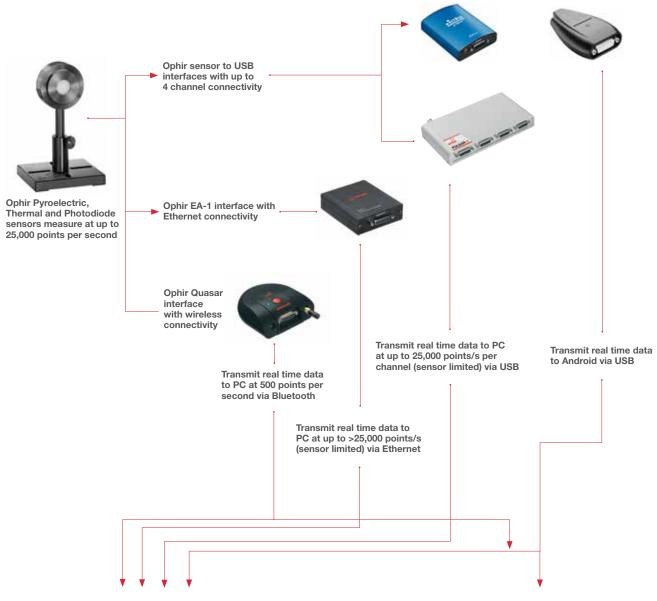
Power Measurement	
Power log period	1s to Unlimited
Energy Measurement	
Max logging rate	10,000Hz <sup>(a)</sup>
Trigger input and output	N.A.
Timing	Supports time stamp for each pulse - resolution 1µs
General	
Number of sensors supported	One sensor per unit. Can combine several units with software for display of up to 8 sensors on one PC
Compatible sensors	Supports all standard Ophir Pyroelectric (PE-C series), Thermal, BeamTrack and Photodiode sensors. Works with our PD300RM sensors.
Power supply	Powered from USB
Outputs	USB and user selectable 1, 2, 5 and 10 Volt full scale analog output
Dimensions	105mm L x 80mm W x 29mm H
Weight	0.164 kg
Compliance	CE, UKCA, China RoHS
Note:	(a) This is the data logging rate for every single point in turbo mode. Above that rate, the instrument will sample points but not log every single point

#### **Ordering Information**

Item	Description	Ophir P/N
Juno+	Module to operate one Ophir sensor from your PC USB port. Comes with software	7Z01252
Juno+ USB cable	USB-A to MINI-B Cable (1 unit supplied with Juno+)	7E01217
Standard Analog Output Connector	2.5mm mono jack (1 unit supplied with Juno+)	7E02008

# 2.2 PC Interfaces

# 2.2.1 PC Connectivity Options for Power/Energy Measurement



StarLab Software (data transmitted via USB, Ethernet or Bluetooth)

StarViewer Application (data transmitted via Bluetooth and USB)



1.593W



StarLab Software

StarViewer Android Application

# 2.2.8 Summary of Computer Options for Ophir Meters and **Interfaces**

#### **Communications**

With Ophir RS232, Bluetooth, USB and Ethernet communication options you can transfer data from the sensor to the computer in real time or offline. You can also control your Ophir power meter from the computer.

- USB on Nova II, Vega, StarBright, Centauri (optional on StarLite) power meters and Juno, Juno+, Pulsar PC interfaces
- Bluetooth wireless on Quasar interface
- RS232 on Nova II, Vega, StarBright, Centauri and Juno-RS optional on Nova
- Ethernet on EA-1 interface and Centauri power meter

Ophir Power Meter and Interface Specifications

Model	Centauri	StarBright	Nova II / Vega	StarLite	Nova	Juno / Juno+	Juno-RS	Pulsar-1, 2 or 4	EA-1	Quasar Bluetooth
Communication method	USB / RS232 / Ethernet	USB / RS232	USB / RS232	USB (c)	RS232	USB	RS232	USB	Ethernet	Bluetooth
Power Measuremen	it									
Power log period	1s to 1000hr.	1s to 1000hr.	12s to 600hr.	N.A	5s to 24hr.	1s to Unlimited	1s to Unlimited	1s to Unlimited	1s to Unlimited	1s to Unlimited
Max points stored onboard	Unlimited	Unlimited	Nova II 5400 Vega 27000	N.A	300	N.A	N.A	N.A	N.A	N.A
Max points direct on PC	Unlimited	Unlimited	Unlimited	N.A	Unlimited	Unlimited	Unlimited	Unlimited	Unlimited	Unlimited
Analog output	1V, 2V, 5V, 10V F.S.	1V, 2V, 5V, 10V F.S.	1V, 2V, 5V, 10V F.S.	1V F.S.	1V F.S.	N.A / 1V, 2V, 5V, 10V F.S.	1V, 2V, 5V, 10V	N.A	N.A	N.A
Energy Measuremer	nt						-			
Max logging rate	25,000Hz USB 30Hz RS232	5000Hz USB 30Hz RS232	>2000Hz USB <sup>(a)</sup> >30Hz RS232	20Hz <sup>(c)</sup>	>10Hz	10,000Hz <sup>(a)</sup>	500Hz <sup>(a)</sup>	25,000Hz <sup>(a)</sup>	>25,000Hz <sup>(a)</sup>	500Hz
Max onboard data logging rate	25,000Hz	5000Hz	4000Hz <sup>(a)</sup>	N.A	>10Hz	N.A	N.A	N.A	N.A	N.A
Max points stored USB/onboard	Unlimited	Unlimited	Nova II 59,400 Vega 250,000	N.A	1000	N.A	N.A	N.A	N.A	N.A
Trigger input and output	Trigger input to synchronize measurement of pulses	N.A	N.A	N.A	N.A	N.A	N.A	BNC trigger input to enable measurement of missing pulses. Can also be configured to give trigger output	N.A	N.A
Timing - time stamp for each pulse	resolution 1µs	resolution 1µs	N.A	N.A	N.A	resolution 1µs	resolution 1µs	resolution 1µs	resolution 1µs	resolution 10ms
General										
Com Object	yes	yes	yes	yes (c)	no	yes	no	yes	yes	no
LabVIEW VIs	yes	yes	yes	yes (c)	yes	yes	no	yes	no	no
Maximum baud rate	115200	115200	38400	N.A	19200 <sup>(b)</sup>	N.A.	115200	N.A.	N.A.	N.A.
PC file format		N. A	AL A		files, spreadshee			NI A	N. A	N. A
Number of sensors supported	yes 2 / 1 sensors per unit. Can combine several units with software for display of up to 8 sensors on one PC	N.A  One sensor per unit. Can combine several units with software for display of up to 8 sensors on one PC	N.A  One sensor per unit. Can combine several units with software for display of up to 8 sensors on one PC	N.A  One sensor per unit. Can combine several units with software for display of up to 8 sensors on one PC	N.A  One sensor per unit	N.A  One sensor per unit. Can combine several units with software for display of up to 8 sensors on one PC	N.A  One sensor per unit	N.A  4/2/1 sensors per unit. Can combine several units with software for display of up to 8 sensors on one PC	N.A  One sensor per unit. Can combine several units with software for display of up to 8 sensors on one PC	N.A  One sensor per unit. Can combine several units with software for display of up to 7 Quasars on one PC
Compatible sensors			Suj	pports most Op	hir pyroelectric,	thermal and ph	otodiode sens	ors		
Power supply	Powered from internal rechargeable battery power supply	Powered from internal rechargeable battery power supply	Powered from internal rechargeable battery power supply	Powered from internal rechargeable battery power supply	Powered from internal rechargeable battery power supply	Powered from USB	12V wall cube plugs into jack on rear	12V wall cube plugs into jack on rear	12V wall cube plugs into jack or PoE	Powered from internal rechargeable battery powe supply
Dimensions	47 x 200 x 130mm	212 x 114 x 40mm	208 x 110 x 43mm / 210 x 109 x 36mm	211 x 114 x 40mm	205 x 95 x 39mm	77 x 55 x 23mm / 105 x 80 x 29mm	114 x 80 x 29mm	103 x 190 x 33mm	93 x 73 x 29mm	94 x 96 x 36mm
	(a) The above refer	e to the rate for loc	aina every sinale n	oint in turbo mode	Above that rate t	ho inetrument will	cample points b	ut not log oveny sinc	lo point	

Notes

(a) The above refers to the rate for logging every single point in turbo mode. Above that rate, the instrument will sample points but not log every single point. (b) For pyroelectric sensors, maximum guaranteed baud rate is 9600. (c) StarLite must be USB enabled in order to work with StarLab. If your StarLite has not been USB enabled, please contact your Ophir distributor in order to obtain a USB Activation Code. Now available: StarLite with USB enabled (P/N 7Z01569)

# 2.3 Software Solutions

# 2.3.1 StarLab

## StarLab turns your PC into a laser power/energy multi-channel station

#### **Extensive Graphic Display of Data**

- Line Plot, Histogram, Bar chart, Simulated Analog Needle
- Multiple data sets on one graph or separate graphs on the same screen

#### **Advanced Measurement Processing**

- Power/Energy Density, Scale Factor, Normalize against a reference
- Multi-channel comparisons
- User defined mathematical equations: channels A/B, (A-B)/C etc.
- Position & size measurement with BeamTrack sensors

#### **Data Logging for Future Review**

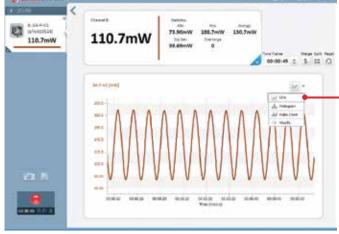
- Can be displayed graphically or saved in text format
- Easily exported to an Excel spreadsheet

Fully supports IPM, Ariel, Centauri, StarBright, StarLite, Vega, Nova II, Pulsar, Juno, Juno+, Juno-RS, Quasar and EA-1 devices with all standard Ophir sensors

### Flexible Display Options with StarLab


#### Choose which channels to display

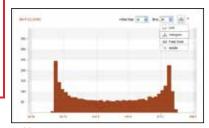




One of the above screens is maximized

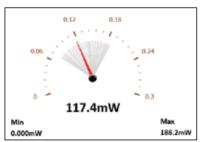
#### You may choose to display them separately





or histogram

Choose line graph



or needle display

### **Multiple Sensors displayed together**

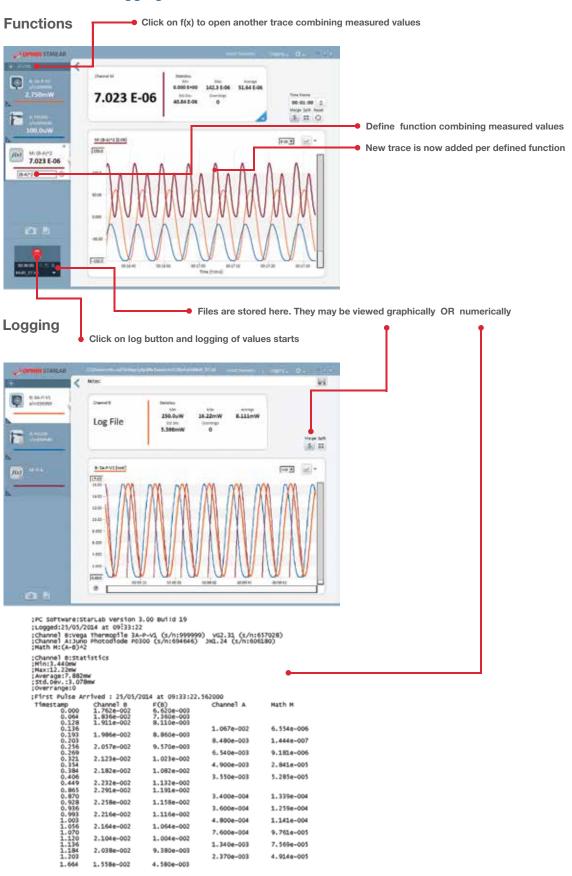


Here multi line graph display has been chosen

Settings and functions may be opened to adjust then minimized as needed Additional functions are available from the "Functions" tab **OPHIR** STARLAB < Channel D Statistics Max Average 8:PD300-IRG (s/n:105579) 2.368uJ 2.886uJ 2.626uJ 2.559uJ Std.Dev. Overrange Total Pulses 33.30uW 74.70nJ 0 937 Missing Pulses Frequency lime Frame Merge Split Reset 8.0Hz C :PD300-UV (s/n:26796) 0 00:00:10 \$ 1 11 0 1.586uW Number of Readings: 100 PE10-C [ul) D:PE10-C 1.300 (s/n:333010) 5.200 2.559uJ Wavelength: 3000™ Range: 20:003™ Diffuser: N/A\* Pulse Width: 10u5 ♥ Threshold: N/A\* External Trigger: On W Functions (1) Functions 10 None Average Offset **a** 10.00mW 14 Scale factor 1.000 dBm 00:00:00 O (A) Normalize O

Here multi line histogram display has been chosen

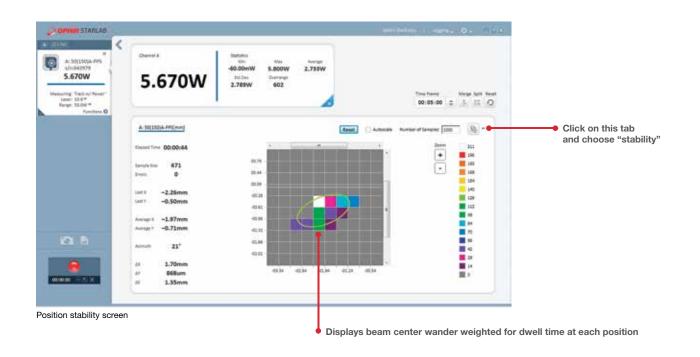
## **Functions and Logging**



### **BeamTrack Power/Position/Size Screens**

Open Measuring type tab and choose Track OPHIR STARLAB Channel A A: 50(150)A-PPS s/n:643979 5.680W 5.700W 5.684W 5.690W 5.690W Power 5.072mW 0 Measuring: Track w/ Pov Laser: 10.6 \* Range: 50.0W Energy Track w/ Pov A: 50(150)A-PPS[mm] 0 4 10 -1.07mm Position +0.44mm 2.92mm -10 10 Da li Size

Power / Position / Size screen



-10